

Muon track reconstruction and veto performance with D-Egg sensor for IceCube-Gen2

The IceCube Gen2 Collaboration

http://icecube.wisc.edu/collaboration/authors/icrc17_gen2
E-mail: achim.stoessl@icecube.wisc.edu

The planned extension of IceCube, IceCube-Gen2, a cubic-kilometer sized neutrino observatory, aims at increasing the rate of observed astrophysical neutrinos by up to a factor of 10. The discovery of a high energy neutrino point source is one of its primary science goals. Improving the sensitivity of the individual modules is a necessity to achieve the desired design goal of IceCube-Gen2. A way of improving their sensitivity is the increase of photocathode area. The proposed module called the D-Egg will utilize two 8" Hamamatsu R5912-100 photomultiplier tubes (PMTs), with one facing upwards and one downwards. These PMTs have an increased quantum efficiency and their sensitivity is comparable to the 10" PMT used by IceCube. This essentially leads to an increase in sensitivity by almost a factor of 2 with a full 4π solid angle acceptance. A simulation study is presented that indicates improvement in angular resolution using current muon reconstruction techniques due to the new sensor design. Since the proposed module is equipped with an upward facing PMT, further emphasis will be set on the development of new reconstruction techniques that exploit this geometry, as well as an improvement of veto probability for incoming muon tracks, which is crucial for neutrino astronomy in the Southern sky.

Corresponding author: A. Stoessl*1

¹International Center for Hadron Astrophysics, Graduate School of Science, Chiba University 1-33, Yayoi-cho, Inage-ku, Chiba-shi, Chiba, 263-8522 JAPAN

35th International Cosmic Ray Conference -ICRC2017-10-20 July, 2017 Bexco, Busan, Korea

*Speaker.

[©] Copyright owned by the author(s) under the terms of the Creative Commons Attribution-NonCommercial-NoDerivatives 4.0 International License (CC BY-NC-ND 4.0).

3 1. IceCube Gen2

The IceCube neutrino observatory at the geographic South Pole is a cubic kilometer array of 4 photosensors which is able to detect the faint Cherenkov light produced by secondaries from inter-5 actions of neutrinos with the glacial ice [1]. So far, the experiment has yielded a plethora of science 6 results, among them the discovery of a neutrino flux most likely of extraterrestrial origin [2]. After 7 6 years of data-taking, with the completed detector, a precise measurement of the extraterrestrial 8 neutrino flux is still limited by statistics. To overcome the statistical limitations and to improve the 9 effective area for neutrino events in the energy regime beyond 10 PeV as well as the point source 10 sensitivity, an extension of the IceCube array has been proposed [4]. The proposed geometry for 11 IceCube-Gen2 considered in this work is shown in Figure 1. The geometry shows a larger exten-12 sion in the x-y plane than in depth. It is optimized for the reconstruction of horizontal muon tracks, 13 since these have the highest contribution to the point-source sensitivity [5].

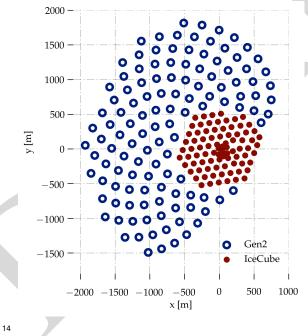


Figure 1: A proposed geometry for IceCube-Gen2 which is used for this study. In addition to the 86 strings of IceCube, which can be seen as the hexagonal shape marked with the red dots, 120 new strings with each 80 sensors are arranged in a complex grid geometry to optimize the veto power for incoming muon tracks. The average distance between the new strings is about 240 m with a vertical spacing between individual sensors of 17 m. The extension of IceCube to larger positive x-values is prohibited due to the runway of the South Pole Station.

15 2. The D-Egg sensor for Gen2

Several different sensor designs for IceCube-Gen2 are under investigation. However relevant
 for this study are the following two proposed designs:

- The PDOM [7], which is basically the same design as the IceCube optical sensor[6], however
 with a PMT with a higher quantum efficiency. It features a single 10" PMT which is facing
 downwards and a improved readout.
- The D-Egg [8], which follows the design of the PDOM, however includes another PMT facing upwards. The PMTs are 8", so the total diameter of the D-Egg is slightly smaller than the PDOM and it has about 1.48 more photocathode area than the PDOM for a Cherenkov weighted spectrum.

- ²⁵ Due to high drill costs at the South Pole, it is desirable to deploy sensors with a large photocathode ²⁶ area to keep the cost for the average cm^2 photocathode as low as possible. The high drill costs can
- area to keep the cost for the average cm² photocathode as low as possible. The high drill costs can be reduced by drilling holes with a smaller diameter. As the diameter of the D-Egg is 10% smaller
- ²⁷ be reduced by drilling holes with a smaller diameter. As the diameter of the D-Egg is 10% smaller
 ²⁸ than the diameter of the PDOM, about 20% of the fuel cost can be saved during deployment. A
- than the diameter of the PDOM, about 20% of the fuel cost can be saved during deployment. A graphic of the D-Egg with its dimensions is shown in Figure 2. The two Hammaatsu R5912-100
- ³⁰ high quantum efficiency PMTs are enclosed in a highly transparent glass housing, which is opti-
- ³¹ mized for transparency in the near ultraviolet. The high voltage for the PMTs is generated on two
- ³² boards, and the final design will feature a board for readout electronics as well. In this proceed-
- ³³ ing, we investigate the performance of the D-Egg using several existing reconstruction methods developed for IceCube and compare the results against the benchmark PDOM performance.

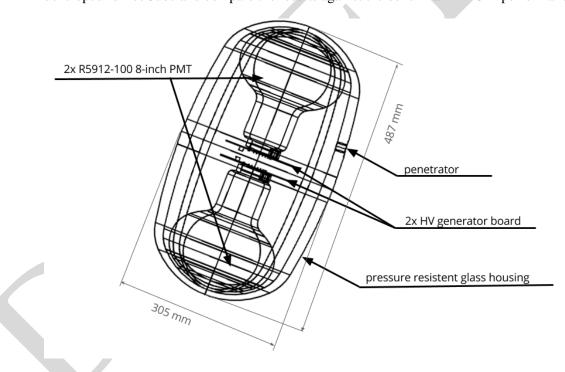


Figure 2: A schematic of the D-Egg design. It features two 8" PMTs enclosed in a highly transparent glass housing, Its diameter is 10% smaller then that of the current IceCube optical module.

34

35 3. Simulation

We simulated muons from an $E^{-1.4}$ power-law spectrum in the energy range of 10 TeV to 10 36 PeV with a full 4π angular distribution. The muons were injected at a cylindrical surface enclosing 37 the detector and then propagated through the ice. The light emerging by stochastic energy losses 38 of the muons as well as the smooth Cherenkov light were simulated and the photon propagation is 39 handled by the direct propagation code developed for IceCube. The simulation features a bulk ice 40 model which means that the ice is homogenous throughout the detector. As the direct propagation 41 of photons is computationally consumptive, the detector simulation for D-Egg and PDOM are 42 sharing the same photon simulation as input, which means that the photons have been simulated 43 once and then the simulation branches into the different types of detector simulation. To further 44

increase the simulation efficiency, several simplifications were made. The effects of glass and gel 45 and the module geometry are not simulated individually. Instead the photons are weighted with 46 the angular sensitivity of the module as well as the wavelength dependent quantum efficiency. The 47 efficiency of the photocathode is assumed to be constant over the whole area. To further increase 48 the efficiency of the simulation, the size of the modules is scaled up and the number of propagated 49 photons is decreased accordingly. 50 The noise introduced by the PMT and the glass housing is simulated in the same way for D-Egg

51

and PDOM, however with absolute values scaled by the photocathode area. Further simplifications 52

are made in the PMT and sensor simulation. The PMT simulation is done as for the PMT used in 53

IceCube, as they are very similar in their behavior. The benefit of this is that the same simulation 54 chain can be used for D-Egg as well as for the IceCube DOM and PDOM. As the readout electronics 55

for the D-Egg is not yet finalized, we assume a perfect readout with an infinitesimal small binning 56 in time. The IceCube array, as part of IceCube-Gen2 has been simulated to our best knowledge.

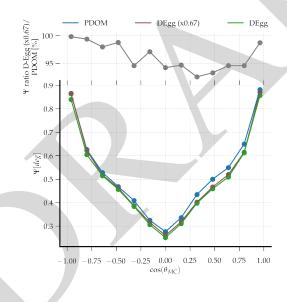


Figure 3: The results of the SPEFit reconstruction for both sensors, D-Egg and PDOM binned in the cosine of the simulated muon direction. The D-Egg effective area is scaled down by a factor of 0.67 to match the PDOM effective area. Muons with a cosine of -1 are entering the detector from below, those with 1 from above respectively.

4. Muon reconstruction 58

57

The simulated dataset was reconstructed with a set of algorithms. In this study we focus on 59 the reconstruction algorithms SPEFIT and SPLINE-RECO [9]. The algorithms operate on the 60 reconstructed pulses, each using a different method. While SPEFIT uses a simple analytical ice-61 model and a likelihood with one term per optical module, where only the first registered pulse 62 is considered, SPLINE-RECO is capable of constructing a likelihood with a probability density 63 function (pdf) obtained from tabulated values, and thus is able to also include more complicated 64 models for the glacial ice. To compare the accuracy of the reconstruction results, we looked at the 65 distributions of the opening angle Ψ between the simulated and reconstructed track. The median 66 of this distribution is used as a Figure of merit. No quality cuts have been applied, yet we restrict 67 ourself to tracks which traverse the instrumented volume. 68

We aim to investigate the impact of the increased photocathode area and segmentation on the re-69

construction independently. As such, we work with different types of D-Egg simulation: 70

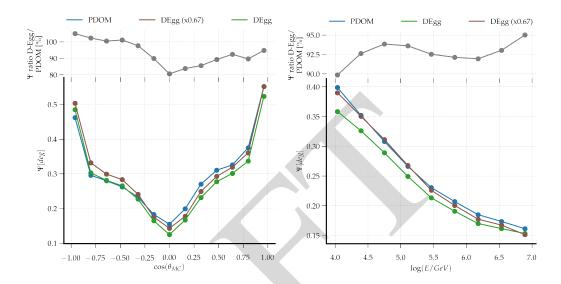


Figure 4: The results of the reconstruction SPLINE-RECO, binned in the cosine of the simulated muon direction on the left and binned in the logarithm of the muon energy on the right. Muons with a cosine of -1 are entering the detector from below, those with 1 from above respectively.

▶ Simulation of the D-Egg "as is" as described in section 3.

The same as above, however the effective photocathode area is scaled down by a factor of
 0.67 to match the photocathode area of the PDOM

▶ Simulation of the D-Egg where either the upward or downward facing PMT is disabled.

All types of simulations share the same simulated photons, but then branch in different detector 75 simulations. First, the behavior of the two individual PMTs is studied. As the simulation has up-76 down symmetry, we expect the same performance for the datasets with only pulses in the upper or 77 lower PMT. The results for the SPEFIT reconstructions is shown in Figure 3. All reconstructions 78 perform best for more horizontal events due to the fact that the Gen2 geometry is elongated more 79 in the x and y dimension than in the z dimension. This means that horizontal tracks cross a larger 80 instrumented volume. Also as the string spacing is 240 m, vertical tracks have a lower light yield 81 if they enter the detector in between strings. For upward-going muons, if only the lower PMT of 82 D-Egg is used as reconstruction input, it can be seen that the performance is slightly better than 83 for the upper PMT only, and vice versa for downward going muons. The SPEFIT reconstruction 84 yields a higher accuracy for the D-Egg sensor, which we quantify to be about 5% in the horizontal 85 and downward region due to the segmentation of the D-Egg only as we here compare to the scaled-86 down version. We attribute this to the fact that SPEFit uses only the first pulse recorded by each 87 PMT, and the doubling of PMT thus increases the number of pulses available to the reconstruction, 88 especially for the downward region. 89 The performance SPLINE-RECO of the reconstruction is shown in Figure 4. The D-Egg exhibits 90 up to 15% higher accuracy in reconstruction especially in the horizontal region, which is important 91

⁹² to point source searches [5]. The reconstruction in the downward going region yields more accurate

results with D-Egg as well. Comparing the results as a function of the true muon energy E_{MC} as it

is shown in the right panel of Figure 4, the SPLINE-RECO reconstruction gains for D-Egg due to
the higher photoelectron (PE) yield. However it seems that most of the gain results from the larger

⁹⁶ photcathode area of D-Egg.

97 5. Likelihood improvements for segmented sensors

Figure 4 shows that the increase in reconstruction performance for the D-Egg seems to be attributed mostly to its larger total photocathode area. Thus, we investigate the details of the SPLINE-RECO reconstruction. Developed for IceCube, the here used likelihood is not optimized for segmented sensors, and thus it does not exploit their full potential. The likelihood is given by [9]:

$$L = \prod_{j=1}^{N_{DOM}} N \cdot p_j(t_j) \cdot (1 - P_j(t_1))^{N-1}$$
(1)

In the above equation, N stands for the number of hits on a certain optical module, p_i and P_i are 98 the time residual pdf and cumulative density function for the hit DOM and t_j is the time of the 99 first hit of the given DOM. Contours of this likelihood function can be seen in Figure 5. This 100 simplified example illustrates the likelihood space for a single module, placed in the middle of the 101 individual figures. A muon track crosses the plane of the figure orthogonal in 120 m distance. In 102 this example, the sensor detects 20 photo electrons with arrival times given by the time residual pdf. 103 The 1σ contour for the likelihood developed for the IceCube DOM is shown with the two circles 104 with the red color. As it can be seen, the direction of the individual PMT imposes only very small 105 constraints on the red likelihood contour. As a reason, we suspect the importance of the late photo 106 electrons in the arrival time distribution. In the current approach, the likelihood is constructed by 107 the use of the timing of the first photo electron and the number of total hits, but does not account for 108 the timing of later photo electrons. Extending equation 1 to include the arrival times of all photo 109 electrons can improve the likelihood. This new likelihood is illustrated in the example in Figure 5 110 with the blue contours. It allows for a more precise determination of the track position, which in 111 total will most likely lead to a better angular resolution of the overall reconstruction algorithm. The 112 IceCube-Gen2 collaboration is currently working on a reconstruction implementing this approach. 113 114

115 6. Veto performance

An effective method to select an all flavor neutrino sample with high purity and full sky acceptance is the implementation of a veto: Using the outer strings and top and bottom layer of optical modules, incoming muon tracks can be tagged and removed from such a sample. The method has been proven successful and lead to the discovery of the extraterrestrial neutrino flux [2].

¹²⁰ The method has been applied and studied for IceCube-Gen2 [10]. In the context of this proceed-

ings we are investigating the impact of D-Egg on the efficiency of the veto algorithm. An important

parameter of the current algorithm is the veto threshold, which is the charge required in the veto

region to trigger the veto, which is currently set to 3 PEs. Since the D-Egg has an upward facing

PMT, we expect a higher performance for downward going cosmic ray muon tracks. Due to the

¹²⁵ D-Eggs larger photo cathode, we also expect a higher probability to detect charge in the veto region

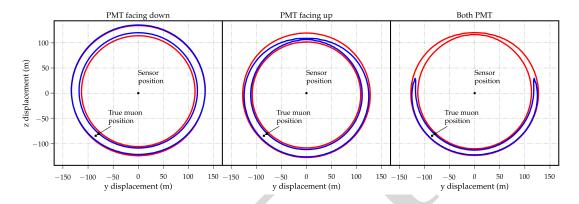


Figure 5: Likelihood contours of two different likelihoods for a single D-Egg sensor in case of a muon traversing the plane in orthogonal direction. The red contour results from the likelihood used in SPLINE-RECO, the blue contour is a proposed likelihood considering the timting of the late pulses in the arrival time distribuiton. On the left, the contours are shown for the lower PMT only. The contours are base on an Asimove sample. The middle plot shows the situation for the upper PMT and on the right the combined contours of both PMTs are shown.

at all. This is illustrated in Figure 6: The distribution of collected charge for the upper 2 layers of
 modules of the IceCube-Gen2 geometry results in a higher probability to veto incoming muons.
 Further impact of the use of D-Eggs in the veto region is currently under investigation.

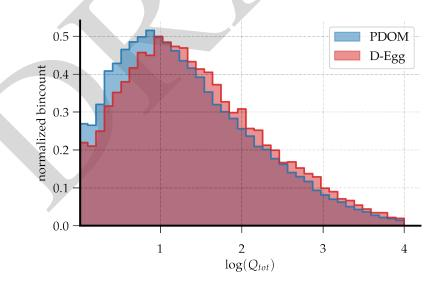


Figure 6: The collected charge in the upper layer of the IceCube-Gen2 array. The collected charge is shown for the uppermost 2 layers of optical modules.

128

129 **7. Summary**

For the first time, we present a study of muon track angular resolutions with current reconstruction techniques used by IceCube for the proposed extension IceCube-Gen2. We compare a new sensor design, the D-Egg, to an improved sensor based on the current IceCube design (PDOM). The angular resolution for common reconstruction algorithms in IceCube were studied for both sensors with a full-sky muon simulation and we find an improvement of the angular resolution of D-Egg of about 20% compared to PDOM. The major part of the

improvement can be attributed to the larger photo cathode area of D-Egg. Investigating the fact 136 that segmentation of the sensors seems to have only a small impact on the reconstruction result, 137 we find that there are no existing reconstruction methods that fully take advantage of the module 138 segmentation. Efforts are ongoing to develop a reconstruction that more accurately incorporates 139 late photon timing information, and thus exploits all of the information provided by the D-Egg 140 module. Besides the improvement in angular resolution, we show that the veto performance for 141 the current implementation of the IceCube veto can be improved by using D-Eggs as well. We 142 studied the deposited charge in the upper layer of the IceCube-Gen2 array and find a significant 143 increase in the low charge region around the 3 PE threshold. In conclusion, we find that we are 144 on a good track to improve the current IceCube reconstruction and veto techniques to exploit the 145 full potential of new approaches in sensor design for IceCube-Gen2 and encourage further, more 146 detailed studies to follow. 147

148 **References**

- [1] IceCube Collaboration, A. Achterberg et. al., APP 26) (2006) P155-173.
- [2] IceCube Collaboration, M.G. Aartsen et. al., SCI 342(6161)) (2006) P1242856.
- [3] IceCube Collaboration, M.G. Aartsen et. al., *PRL* 131) (2014) P101101.
- 152 [4] IceCube Collaboration, M. G. Aartsen et al., astro-ph/1412.5106 (2014).
- 153 [5] IceCube-Gen2 Collaboration, PoS (ICRC2017) 991 (these proceedings).
- 154 [6] K. Hanson and O. Tarasova, NIM 567(1) (2006) P214-217
- 155 [7] IceCube-PINGU Collaboration, P. Sandstrom, *AIP* 1630(1) (2014) P180-183.
- 156 [8] IceCube-Gen2 Collaboration, PoS (ICRC2017) 1051 (these proceedings).
- [9] AMANDA Collaboration, J. Ahrens et al., *NIM*A524 (2004) P169-194.
- 158 [10] IceCube-Gen2 Collaboration, PoS (ICRC2017) 945 (these proceedings).